Hydropower Status and Trends



What makes hydropower so attractive?

- lowest-cost source in many countries → can facilitate access to electricity for the 1.3 bn people still without
- low-carbon source → if it all replaced coal, could reduce CO₂ emissions by 3.8 bn t/year; value at a ,social cost of carbon' of USD 40/t: USD 152 bn/year
- high-value, dispatchable source → can enable energy storage and integration of wind and solar
- indigenous source → can reduce requirements for fuel imports and increase energy security
- economic development opportunity → exports of power or of power-intensive aluminium, hydrogen etc.

Who is engaged in hydropower? Governments Developers Contractors Funders

Governments

Government prepared & implemented

Government prepared and financed & utility implemented

Utility prepared, financed and implemented, & government permitted

Examples from Latin America

Mexico: Comisión Federal de Electricidad (CFE) prepares 15-year masterplans and prepares, implements (with funds from the MoF), and operates almost all projects

Brazil: Public agencies prepare almost all projects, basin by basin, including environmental assessments, up to the point of auctioning development licenses off to private or public developers

Chile: no masterplan, private developers obtain water rights and prepare projects for environmental approval, funding from private banks and private equity

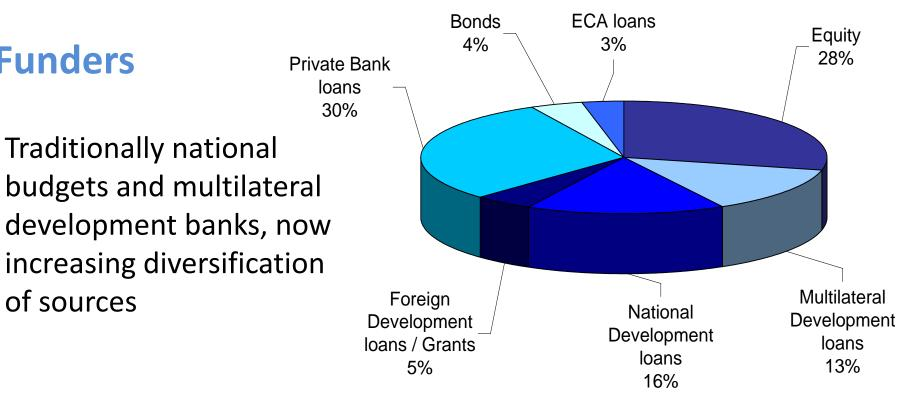
Developers

- The largest hydropower companies are all state-owned: Hydro Québec, RusHydro, Itaipu, Three Gorges Corp., Huaneng, U.S. Army Corps of Engineers, Statkraft, CFE Mexico, Eletrobras...
- Main reasons are financial commitments and political risks
- Most of these companies are domestically oriented and are implementing their governments' development agenda
- Companies that are investing in projects abroad are mostly from the private sector and from developed countries: Brookfield, SN Power, AES, GDF Suez, Sithe, Endesa, Origin...
- Some power companies from emerging markets are starting international engagements, often in neighboring countries

Contractors			6 RAI 2012		WATER Top 10 Revenue: \$9,291.7 million Sector's Revenue: \$15,352.9 million
			1	1	HOCHTIEF AG
		2	**	GRUPO ACS	
		3	3	IMPREGILO SPA	
			4	4	CONSTRUTORA NORBERTO ODEBRECHT
4		POWER Top 10 Revenue: \$22,251.1 million	5	**	CHINA NATIONAL MACHINERY INDUSTRY CORP.
			6	7	SALINI COSTRUTTORI SPA
RA 2012	NK 2011	Sector's Revenue: \$47,043.1 million	7	**	CHINA INT'L WATER & ELECTRIC CORP. (CWE)
1	2	GRUPO ACS	8	5	VINCI
2	1	ABEINSA SA	9	8	SKANSKA AB
3	4	CHINA NATIONAL MACHINERY INDUSTRY CORP.	10	**	SINOHYDRO GROUP LTD.
4	3	SINOHYDRO GROUP LTD.			
5	7	VINCI			
6	6	SEPCOIII ELECTRIC POWER CONSTR. CORP.			Top 10 by
7	**	SEPCO ELECTRIC POWER CONSTR. CORP.	international		
8	**	SHANGHAI ELECTRIC GROUP CO. LTD.			revenue
9	**	METKA	revenue		
10	**	DONGFANG ELECTRIC CORP.			

Funders

of sources



- **Brazil** largely **BNDES** Malaysia – Islamic bonds sold to local and Middle Eastern investors Myanmar – largely China Dev't Bank and China Exim Bank Chile – equity from foreign investors and loans from private banks
- Bank experience can be important contribution to quality
- More than 50% of international project finance transactions are subject to Equator Principles



Special Role of China

Chinese companies and banks are involved in nearly half of all hydropower development outside of China, with extensive activity in Southeast Asia, Africa and Latin America

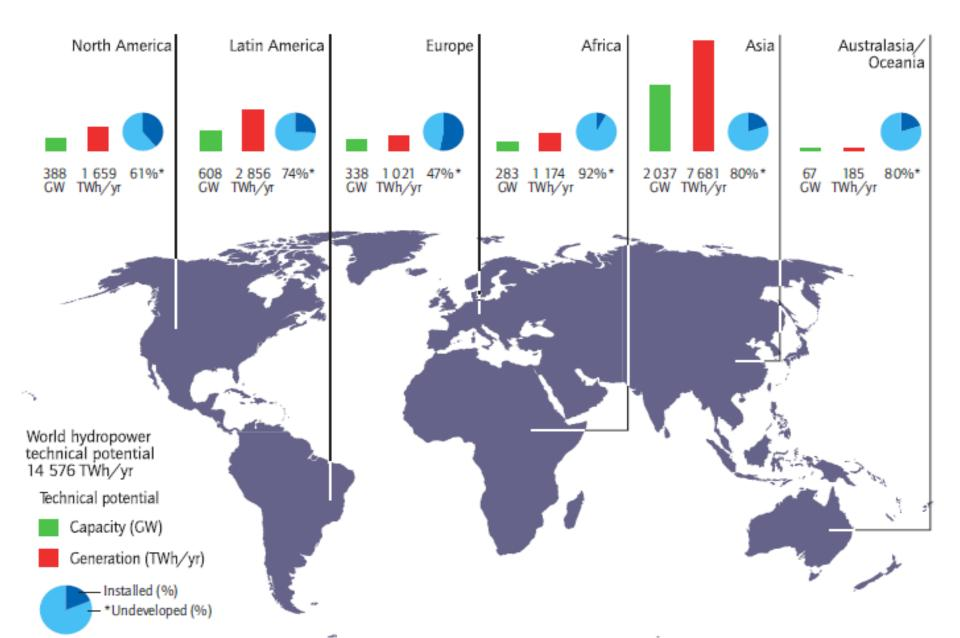
Capacity, potential, and expected growth



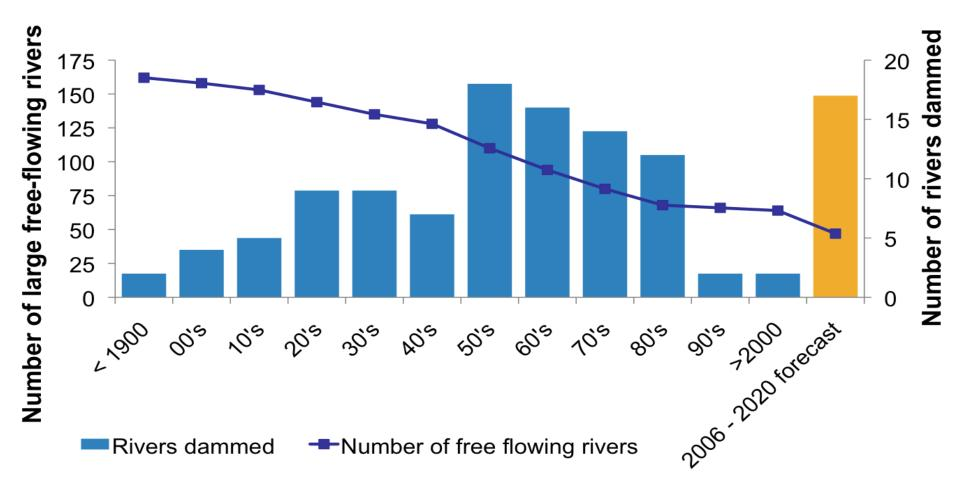
Top 10 hydropower producers

Country	Hydro electricity (TWh)	Share of electricity generation (%)
China	694	14.8
Brazil	403	80.2
Canada	376	62.0
United States	328	7.6
Russia	165	15.7
India	132	13.1
Norway	122	95.3
Japan	85	7.8
Venezuela	84	68
Sweden	67	42.2

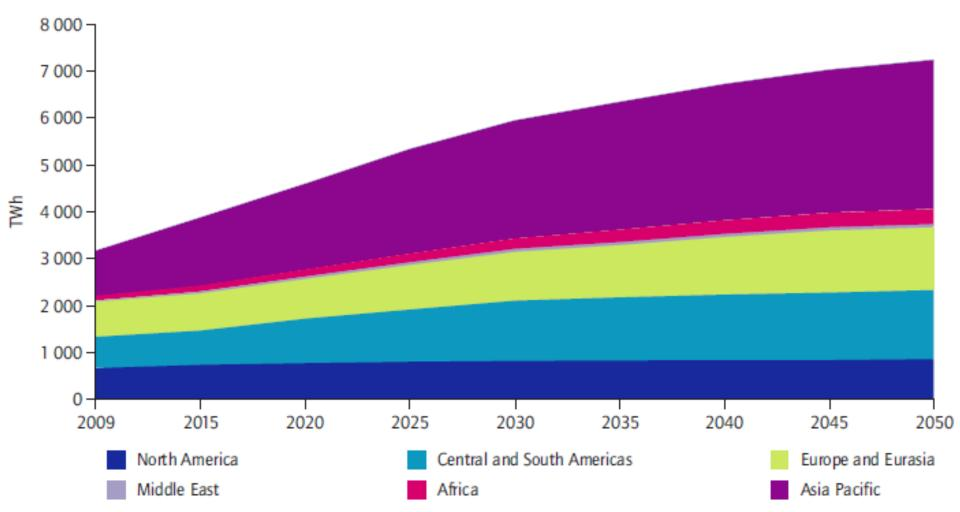
Technical potential



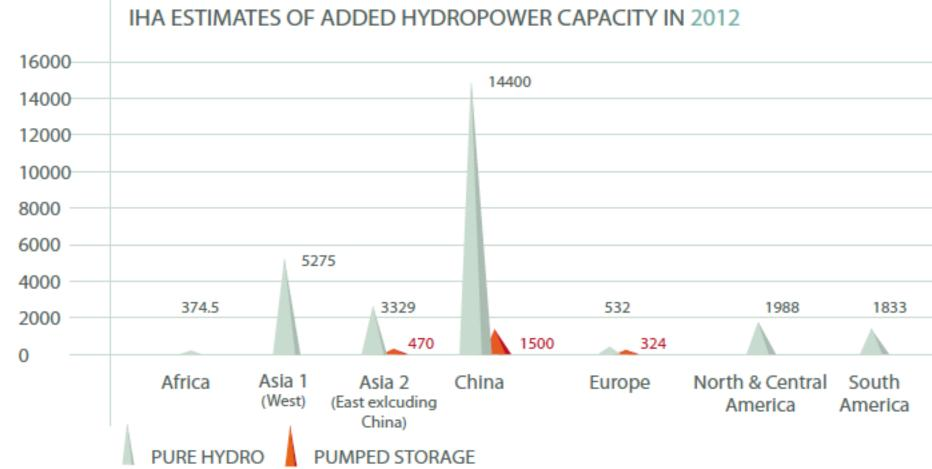
Historical trends in large dams construction



IEA 2°C scenario: Hydropower generation may double by 2050 1,100 GW of additional capacity ≈ 9,000 large dams ≈ \$ 3.3 trillion investment



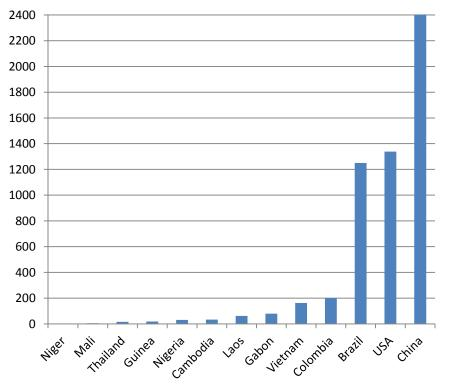
Capacity growth in 2012: More than half in China, more than 80% in Asia



MΜ

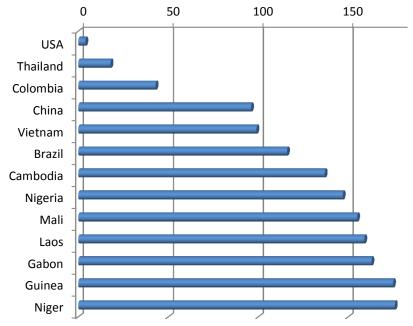
What will determine growth?

- Remaining technical hydro capacity
- Relative costs of power sources
- Growth in power demand
- Investment climate



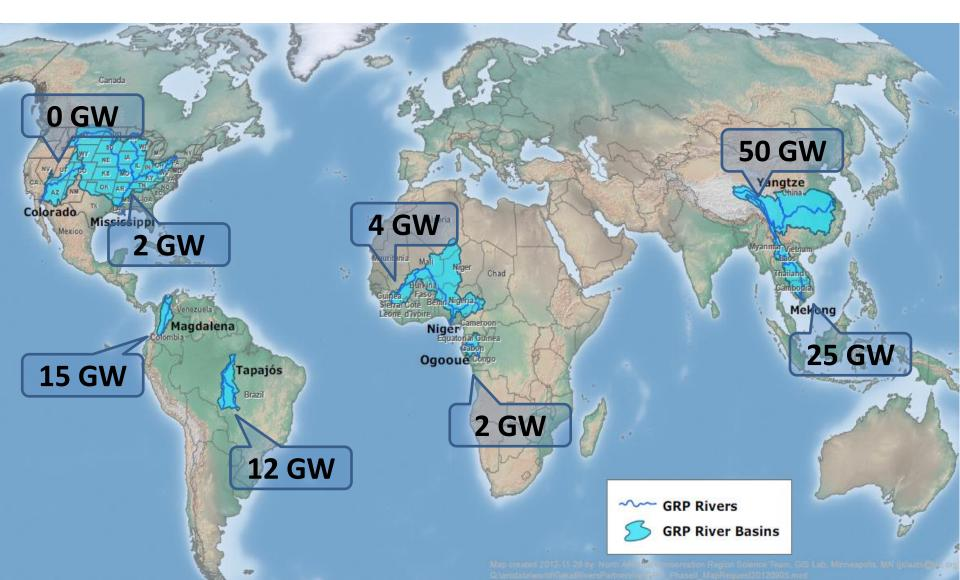
Technical Capacity (TWh/yr)

Ease of Doing Business Rank



"The significant increase in hydropower capacity over the last 10 years is anticipated in many scenarios to continue ..., with various environmental and social concerns representing perhaps the largest challenges to continued deployment if not carefully managed."

Possible hydropower expansion in GRP basins until 2050 total of 110 GW (10% of the current global total or 5% of the 2050 global total, according to the IEA 2°C scenario)



Two growth scenarios

RG

Georgia Today 20

Your complimentary copy

Hydropower

struggle spreads

March 14 - 20, 201

IN THIS WEEK'S ISSU

Toxoplasma Gondii

girls" in the South

and the "Missing

FISET

Caucasus

Hop On

Hop Off

tours available in Tbilisi

Journey to Karabakh by Aka

Morchiladze

ISSUE No.706

P.4

IIDE

WEEKLY PUBLISHED EVERY FRIDAY www.georgiatoday.ge

TURKISH

10 "THOSE PROMOTING AGAINST SIGNIFICAN



in Georgia in terms of in sector, construction of hying conducted in the light **Irakli Leqvinadze, econo** important that the Georgia Russia's new energy do. emphasizes that in the comdeveloped market is to deco dependence of emerging coenergy carriers should increas Russia to enforce its policy influence. Russia's desire that become energy independent i tively it is interested that our co-

Main constraint: continuing c

Sustainable scenario

- projects are chosen based on multiple criteria
- impact and sustainability assessments are integral parts of development

For Meat Lovers

Organique Josper Bar

- negative impacts are avoided, minimized, mitigated and/or compensated for
- benefits are shared, and projects are welcomed by communities

Main constraint: development slower, costlier?

Sustainability is about core siting, design and operational decisions. Government licensing, voluntary project standards, and system-scale planning and optimization can all contribute to sustainable projects.

Current Trends & Global Status of Hydropower Questions For Thought

1. Can we agree on the overarching challenge for hydropower? Can we define it?

2. What does success look like for sustainable hydropower? Can we describe it in terms of processes and outcomes?

3. Does it make sense to think of two alternative pathways for hydropower—ones that is business as usual and one that is sustainable?