Palau Protected Areas Network Sustainable Finance Mechanism



Presentation courtesy of the Palau PAN Coordinator's Office

Timeline

- 2003 Leg. Mandate for PAN Act
- 2008 Leg. Mandate for PAN Fund
- 2010 PAN Fund Incorporation
- 2010 Leg. Mandate for Green Fee
- 2011 Board of Directors
- 2012 PAN Fund Office

~ July 2012: PAN Fund Operational

Sustainable Funding

GREEN FEE

- Departure Fee
- \$15/non-Palauan passport holders
- Quarterly turnover to PAN Fund

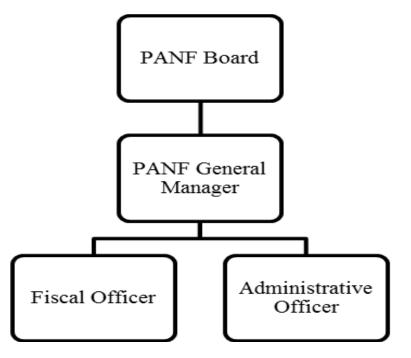
ENDOWMENT FUND

- Micronesia Conservation Trust
- 2:1 Matching
- Goal: Initially \$10 Million

Green Fee Collection

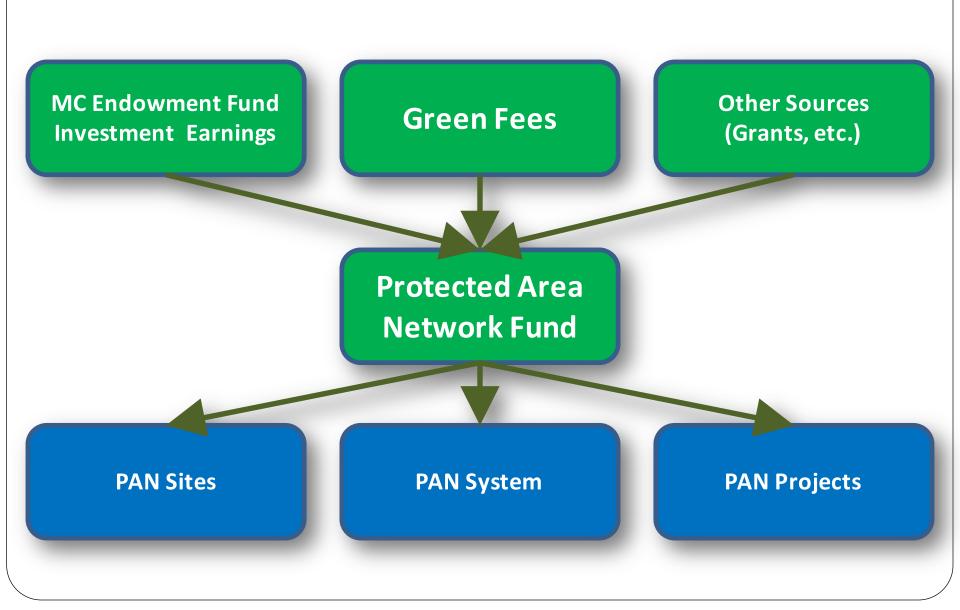
PAN COST	\$2.5Mn Annual Management Cost (2010)		
"Green Fee"	FY2013 - \$1.6Mn		
	FY2012 - \$1.8Mn		
	FY2011 - \$1.6Mn		
	FY2010 - \$1.1Mn		
PAN Endowment	\$6.6Mn (as of 09.30.13)		
GOALS	(a) Short Term: \$10Mn by 2016 with \$500K/Annum ROI		
	(b) Medium Term: \$20Mn by 2020 with \$100K/Annum ROI		
	(c) Long Term: Larger Endowment with Stable/Higher Returns		
PAN States/Sites	Mgmt Plans - Incorp. Income Mechanism		
	Build Reserves from Site Generated Revenues		
	Fundraise with allocation of green fees & activities		

Protected Areas Network Fund

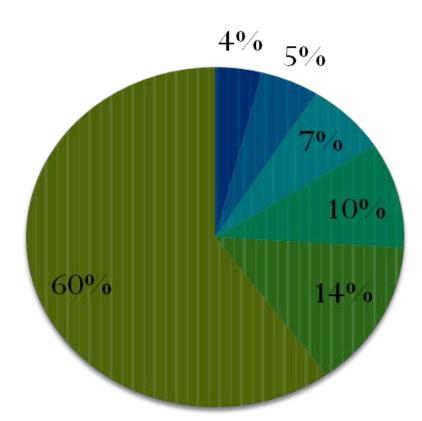


<u>**Mission:**</u> To efficiently and equitably provide funding to the Protected Areas Network and it's associated activities, through strategic actions and medium-tolong term financial support that will advance effective management and conservation of Palau's natural and cultural resources.

PAN Fund Process



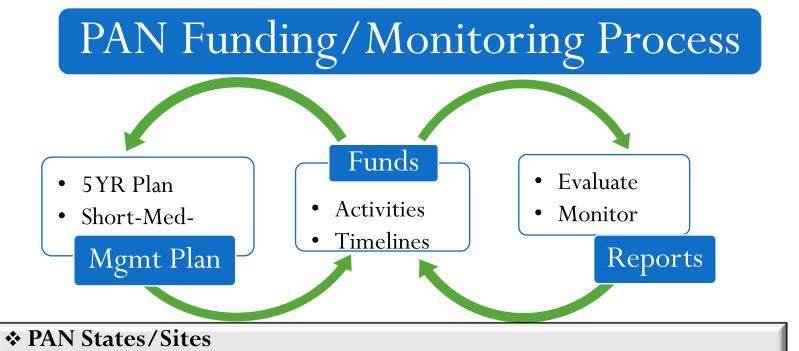
"Green Fee" Allocation



Emergency Fund
 Reserves
 Mgmt Plan Unit
 PANF Admin. Cost
 Competitive Grants
 PAN States/Sites

FY 2010 & 2011 – GREEN FEE

RPPL - APPROPRI	ATIONS [FY 2010 & 2011]	\$	1,957,967.66
RPPL 8-18 - Disb. from FY 2010 Revenue			282,147.41
Sect. 18(C)(1)	PAN Office (5%*\$1,142,948.10)	\$	57,147.41
Sect. 19(e)(A) (1-4)	Ngerchelong State Gov't	\$	50,000.00
	Ngiwal State Gov't	\$	50,000.00
	Melekeok State Gov't	\$	50,000.00
	Hatohobei State Gov't	\$	50,000.00
Sect. 19(e)(B)	Belau National Museum	\$	25,000.00
RPPL 8-29 - Disb. From 2010 Revenue			20,000.00
Sect. 13(C)	Bureau of Rev., Customs, & Tax	\$	20,000.00
RPPL 8-31 - Disb. from FY 2011 Revenue			1,655,820.25
Sect. 28 (g)(1-9)	Ngerchelong State	\$	17,580.00
	Ngiwal State	\$	27,500.00
	Melekeok State	\$	33,580.00
	Hatohobei State	\$	43,951.25
	Aimeliik State	\$	27,169.50
	Kayangel State	\$	21,000.00
	Ngaraard State	\$	23,517.00
	Ngchesar State	\$	28,548.75
	Ngardmau State	\$	32,973.75
	SubTotal	\$	255,820.25
Sect. 28 (h)	МСТ	\$	1,400,000.00



- **FY 2012:** 9 Members @ \$1.1M total budget
- FY 2013: 4 New States/PAN Members
- FY 2014: 3 Inclusion of remaining states: Ngatpang, Angaur, & Sonsorol

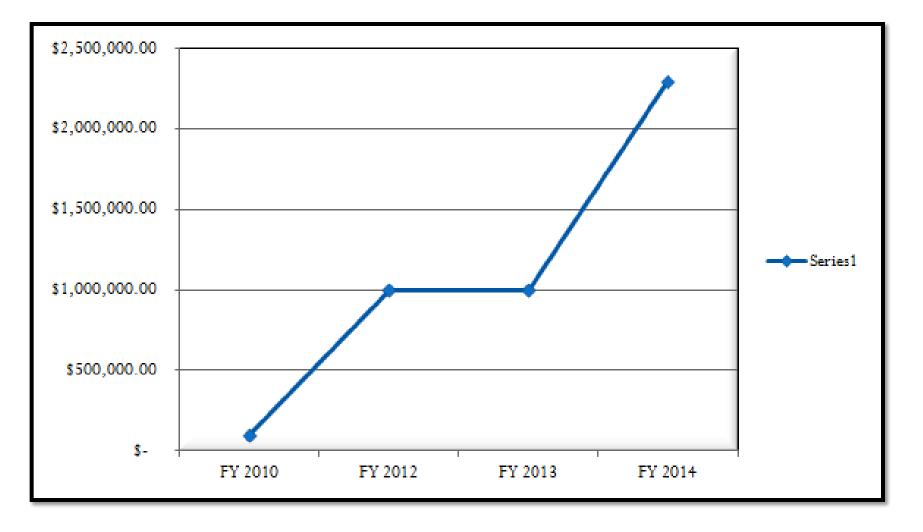
Conservation Management Plans

- Budget, Objectives, & Activities
- Incorporates objective for income generation
 ~ Examples: Entrance fees for bird watching, diving, and/or nature hikes

Progress Disbursements

- Require Progress Reports Quarterly & Annually
- Quarterly Disbursements
 - \sim Flexible schedule Based on progress performance

Total Annual Cost for Management Plans



Kom Kmal Mesulang – Thank you!

